

Warewashing Small Ins.DouSkin GW,elec,cold rinse, water soft,rinse booster,drain pump, det&rinse aid disp,30b/h-UK

ITEM #	
MODEL #	
NAME #	
SIS #	
AIA#	
AIA "	



402226 (ESDICWGBU)

Glasswasher (small), with insulated double skin, electronic control, cold rinse, built-in water softener, rinse booster pump, drain pump, detergent and rinse aid dispensers, 3 cycles, 30b/h - IIK

Short Form Specification

Item No.

Unit shall be Electrolux Professional green&clean Glasswasher type hot water rinsing using rack dimension of 400*400mm. Electrical characteristics to be 230 volts single phase 50Hz operation. Washing performance is ensured by a powerful wash pump, revolving washing spray arms both from bottom and top. Rinse temperature and pressure guaranteed by built in pressure boiler. Three automatic cycles of 120/ 300/120 seconds suitable for glasses and small plates/ saucer. Third cycle having cold rinse after hot rinse phase provides hygiene glasses and cold enough to handle. Double skin counter-balance door. Large door opening of 290mm for washing tall glasses. Insulated double skin cabinet. Pressed tank with round corners. 304 stainless steel construction to include door, frame, wash tank, tank filter, wash arms and rinse arms. Electronic control with temperature display. The unit shall include water softener, rinse booster pump, drain pump, $detergent \ and \ rinse \ aid \ dispenser \ pumps \ and \ is \ equipped \ with \ electric$ cable and UK plua.

Main Features

- Low noise level.
- Built-in pressure boiler designed to raise incoming water to a guaranteed minimum temperature of 82° C for sanitizing rinse. No external boiler is required.
- Maximum capacity of 30 racks per hour.
- Washing system endowed with rotating washing arms from both top and bottom, high powered wash pump and large capacity wash tank guarantee professional washing.
- Easy service access to main components without moving the unit.
- Incorporated Soft Start feature to offer additional protection to more delicate items.
- Extra program to cold rinse beer and wine glasses providing sanitized glasses, cool enough to handle
- Equipped with water softener to ensure optimal rinsing results.
- New electronic control panel for easy setup of the working parameters and self diagnosis.
- 120/300/120 seconds cycle, the third cycle includes cold rinse.
- Built-in rinse aid and detergent dispenser with automatic initial and continuous cycle loading for perfect result while minimizing service and maintenance needs.
- Double skinned insulated wall ensures a low noise level and a reduction in heat loss from the machine.
- Equipped with drain pump for easy and quick installation without opening the machine.
- Equipped with single phase electrical cable and UK plug for easy and fast installation.
- Built in rinse booster pump allows to connect to low water pressure.

Construction

- Completely closed on the back by a cover plate.
- Wash/rinse arms and nozzles in stainless steel.
- Finished in top quality stainless steel with double skinned construction to aid durability and reduce noise.
- Internal components (arms and filter) are easy extractable.
- Large tank filter collects the soil to keep the wash water clean for a longer time and have better washing performance.
- Deep drawn pressed wash tank with fully rounded corners, sloped towards the drain to prevent dirt buildup, provides fast drainage in just a few minutes. With no welding points the pressed tank offers a guaranteed water tight solution.
- 304 AISI stainless steel front panel, load bearing frame, wash tank, tank filter, wash and rinse arms.
- Unit to feature rinse aid and detergent dispenser pumps.

Sustainability



 Insulated double skin door construction preserves heat inside the tank to lower energy consumption









and the noise. Counter-balance mechanism minimizes impact when opening and closing.











Included Accessories

•	1 of Stainless steel tank filter	PNC 864003
•	1 of Square basket for glasses 400x400x150mm	PNC 864470

Optional Accessories		
• 12lt external manual water softener	PNC 860412	
• 8lt external automatic water softener	PNC 860413	
• 20lt external manual water softener	PNC 860430	
 Kit to measure total and partial water hardness 	PNC 864050	
 Yellow cutlery container 	PNC 864242	
 Filter for total demineralization 	PNC 864367	
 Pressure reducer for single tank dishwasher 	PNC 864461	
 Kit 4 plastic boxes for cutlery - yellow 	PNC 865574	
 Cover rack for small and light items (500x500 baskets) 	PNC 867016	
 Basket for glasses (395x395x115) 	PNC 867033	
 Insert for 12 saucers, 290X90x75mm 	PNC 867048	
 Basket for 16 plates diam.190 mm, 8 plates diam. 240 mm 	PNC 867052	
 Basket for glasses (h 100 mm) 	PNC 867053	
 Basket for glasses (h 200 mm) 	PNC 867054	
 Basket for glasses and saucers/ cutlery inserts 	PNC 867055	
• Basket for glasses with angled base	PNC 867056	
 Round basket kit with square frame 	PNC 867057	
Insert for "flute" glasses	PNC 867058	
 Insert for 14 saucers 	PNC 867060	
 Inclined insert for cups 	PNC 867061	
 Insert for 7 plates d. 240mm 	PNC 867062	

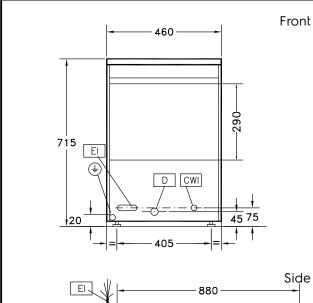


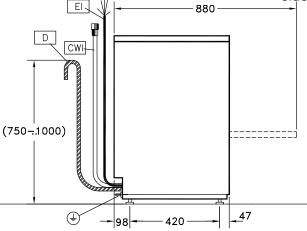












= Cold Water inlet 1 (cleaning) CWII

XR = Rinse aid connection

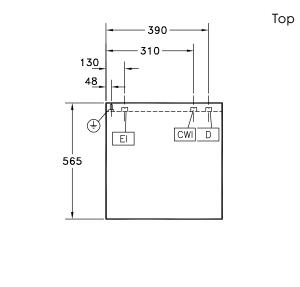
Drain

ΕI Electrical inlet (power)

EO WI **Electrical Outlet**

Water inlet

ΧD Detergent connection



Electric

Supply voltage:

402226 (ESDICWGBU) 220-240 V/1 ph/50 Hz

Default Installed Power: 2.3 kW Boiler heating elements: 2 kW Tank heating elements: 0,8 kW Wash pump size: 0.3 kW

Water:

Pressure, bar min/max: 1.8-3 bar Drain line size: 27mm Washing tank capacity (It): 6 Boiler Capacity (It): G 3/4" Incoming water line size:

Key Information:

Baskets per hour*: 30 Working cycles time (sec.): 120/300/120 Wash temperature: 55-65°C Cell dimensions - width: 400 mm Cell dimensions - depth: 400 mm Cell dimensions - height: 290 mm Rinse temperature: 80-90 °C External dimensions, Width: 460 mm External dimensions, Depth: 565 mm External dimensions, Height: 715 mm Net weight: 37 kg Shipping weight: 42 kg Shipping height: 900 mm Shipping width: 620 mm Shipping depth: 520 mm Shipping volume: 0.29 m³

Sustainability

Water supply temperature*: 10-65 °C

Water consumption per cycle

(It): 2.3 Noise level: 69 dBA









